

Transitioning to Acadience Learning Online Workshop

First Sound Fluency (FSF)

acadience reading k-6

Why Phonemic Awareness?

Phonemic awareness is essential to learning to read in an alphabetic writing system.

- Letters represent sounds/phonemes in spoken words.
- Without phonemic awareness, phonics makes little sense.

Phonemic awareness is a strong predictor of students' reading acquisition and achievement.

Phonemic awareness can be taught; reading outcomes are improved when students are taught phonemic awareness.


Acadience Reading K-6 Measures Assess the Essential Early Literacy and Reading Skills

	Measure	Essential Early Literacy/Reading Skill
FSF	First Sound Fluency	Phonemic Awareness
LNF	Letter Naming Fluency	None (Indicator of Risk)
RAN	Rapid Automatized Naming	None (Indicator of Risk)
PSF	Phoneme Segmentation Fluency	Phonemic Awareness
NWF	Nonsense Word Fluency	Alphabetic Principle and Basic Phonics
ORF	Oral Reading Fluency (includes Retell)	Advanced Phonics and Word Attack Skills Accurate and Fluent Reading of Connected Text Reading Comprehension
Maze	Maze	Reading Comprehension
WUF-R*	Word Use Fluency– Revised	Vocabulary and Oral Language
*WUF–R is a av	vailable to research partners from i	info@acadiencelearning.org

What Is First Sound Fluency?

2

First Sound Fluency (FSF) is a brief, direct measure of a student's fluency in identifying initial sounds in words.



First Sound Fluency (FSF) Overview

_	Essential Early Literacy/Reading Skill	Phonemic Awareness	
	Administration Time	1 minute	
	Administration Schedule	Beginning of kindergarten to middle of kindergarten	
	Score	2 points for each correct initial phoneme and 1 point for each correct first part of the word said by the student in 1 minute	
	Wait Rule	If the student does not respond within 3 seconds on a word, mark a slash through the word and say the next word.	
	Discontinue Rule	No sounds correct in the first five words	
5		© 2020 Acadience Lea	arning Inc

Materials

Acadience Learning Online

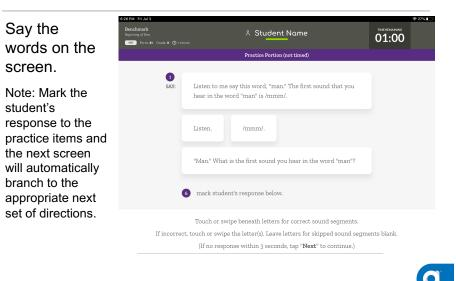
 Tablet 	Benchmark Begroung of Year	Å Justin Owens	×
		- First Sound Fluency () repose	
		🐷 - Letter Naming Fluency 🕜 result	
		Begin FSF Assessment	
6			© 2020 Acadence Learning Inc.

Administration Directions

7

- Hold the table and position it so that the student cannot see what you record.
- Follow these directions exactly each time with each student.

FSF Directions ALO: Practice Item 1



8

Note: Mark the student's	Practice Portion (not timed)	Note: Mark the student's
response to the practice items and the next screen	Good.	response to the practice items and the next screen
will automatically branch to the appropriate next	"moon"? mark student's response below.	will automatically branch to the appropriate next
set of directions.	Click or swipe beneath each correct sound or blend the student says. Touch the letter for incorrect sound segments. (If no response within 3 seconds, click "Next" to continue.)	set of directions.
	× ∞ /m/ /oo/ /n/ ⊕ ∝ ⊕	
	Next	
	e 200 Academice Learning Inc.	10

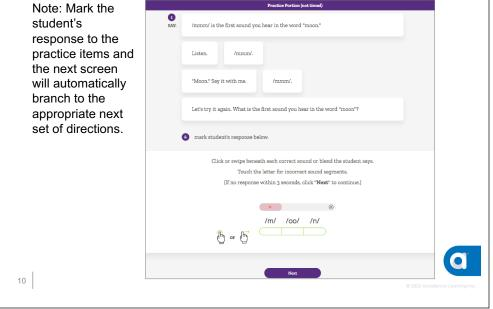
FSF Directions ALO: Practice Item 2

FSF Directions ALO: Practice Item 2

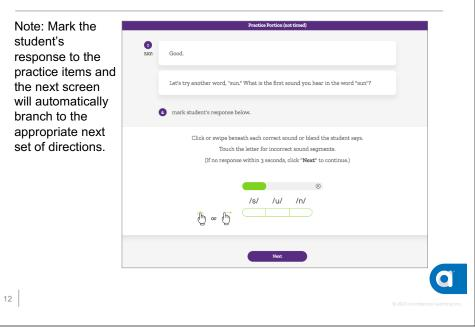
Note: Mark the student's response to the practice items and the next screen will automatically branch to the appropriate next set of directions.

			Practice Portion (not timed)	
	1 SAY:	/mmm/	Say /mmm/	
			Student SAID /mmm/ Student DID NOT SAY /mmm/	
11				© 3020 Academote Literating Inc.

FSF Directions ALO: Practice Item 2



FSF Directions ALO: Practice Item 3



FSF Directions ALO: Practice Item 3

	Practice Portion (not timed)	
1 SAY:	Good.	
	Now I am going to say more words. You tell me the first sound you hear in the word.	
	Press Begin.	
	Begin	

Scoring Rules

	ALO
1	Touch or swipe the pill bar beneath the letter(s) for each correct sound or blend that a student says.
2	Touch or swipe the letter(s) for an incorrect sound or blend. (If no response within 3 seconds, touch the next word.)
3	Touch the x in the score bar above the letters(s) if the student self- corrects an error within 3 seconds.
4	If the student changes an answer from correct to incorrect, ignore . Students in kindergarten receive credit if they demonstrate awareness of parts of words.
Note: On ALO, I letters to change	f you make an error in scoring, you may touch or swipe the score bar above the e the score bar.

During the Testing

- Say the first word and touch Begin.
- Present the words to the student one at a time. As soon as the student finishes saying the initial sound/sounds in the word, say the next word promptly and clearly. Continue to say the words one at a time for 1 minute. Touch "Stop".
- Score the student's responses according to the scoring rules.
- At the end of 1 minute, stop presenting the words. Do not score any student responses after 1 minute. ALO will automatically stop at the end of 1 minute.
- Note: Scores are not pro-rated. If the student completes the assessment before 1 minute, then the student receives the score obtained.

FSF: Correct Responses

The student receives:

2 Points

14

16

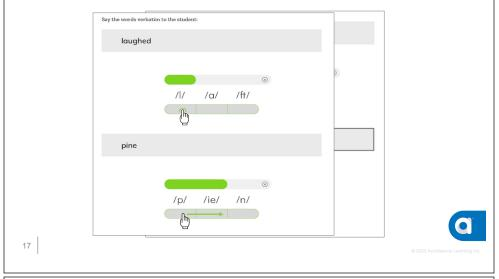
- The first phoneme of the word
- 1 Point
 - The first consonant blend of the word
 - The first consonant blend plus the vowel
 - The first consonant plus the vowel

Note: Scores are not pro-rated. If the student completes the assessment before 1 minute, then the student receives the score obtained.


15

Scoring Rule 1 ALO: Correct Responses


Touch or swipe the pill bar **beneath** each correct sound or blend that a student says.



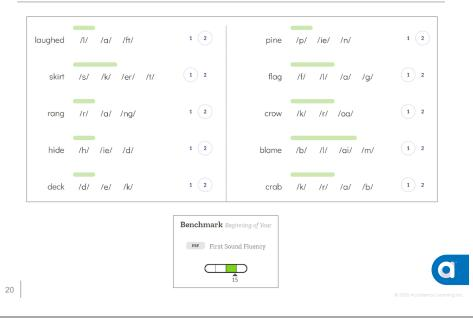
Scoring Rule 1 Example ALO: Sounds Other Than First Sounds

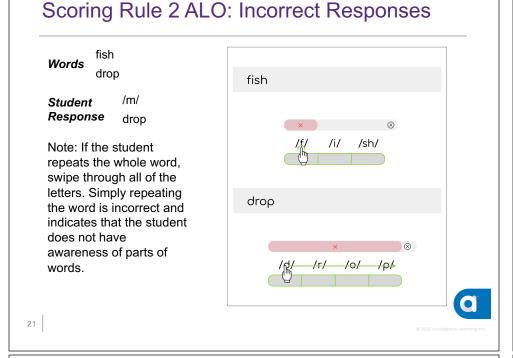


Scoring Rule 1 Example ALO: Correct Sound or Blend

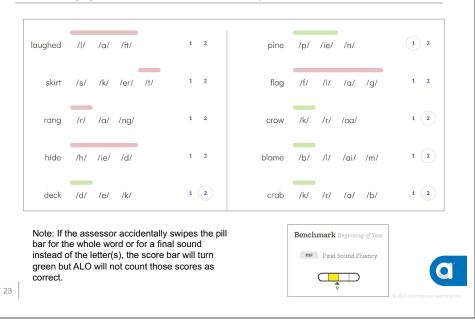


Practice Scoring Rule 1: Touch/Swipe for Correct Responses





Practice Scoring Rule 2 ALO: Touch/Swipe Letter(s) for Incorrect Responses



Scoring Rule 2 ALO: Touch Letter(s) for Incorrect Responses

fish Words	
drop	fish
Student ["] F" Beenenee	
Response No response	×
Note: Saying the letter name for the sound is scored as incorrect. There is a one-time	/f/ /i/ /sh/
reminder that may be used: <i>Remember to tell me the</i> <i>first sound in the word</i> .	drop
Note: If there is no response	⊗
in 3 seconds, leave blank, touch and say the next word.	/d/ /r/ /o/ /p/
l	(a)
22	© 2020 Academics Learning Inc.

ALO Automatically Computes the Score



ALO Automatically Transfers the Score to the Student's Profile

- First Sound Fluency	
FSF 14	~
- Letter Naming Fluency 🕐 1 minute	
Provide Segmentation Fluency (1) Invite	
	_
• Nonsense Word Fluency (O) : minute	

FSF Large Group Scoring Practice ALO

land	/1/	/a/	/nd/		1	2	gift	/g/	/i/	/ft/			1	2	Benchmark Middle of Year First Sound Fluency
snail	/s/	/n/	/ai/	/1/	1	2	stove	/s/	/t/	/oa/	/v/		1	2	20
mild	/m/	/ie/	/ld/		1	2	stream	/s/	/†/	/r/	/ea/	/m/	1	2	
pairs	/p/	/e/	/rz/		1	2	flare	/f/	/1/	/e/	/r/		1	2	
peace	/p/	/ea/	/s/		1	2	sly	/s/	/1/	/ie/			1	2	
plate	/p/	/1/	/ai/	/t/	1	2	thank	/th/	/a/	/ngk/			1	2	
sweet	/s/	/w/	/ea/	/t/	1	2	life	/1/	/ie/	/f/			1	2	
blank	/b/	/1/	/a/	/ngk/	1	2	doll	/d/	/0/	/1/			1	2	
sling	/s/	/1/	/i/	/ng/	1	2	stairs	/s/	/t/	/e/	/rz/		1	2	

FSF Practice #1

 Log into the Training Practice Demo on your tablet. Select FSF Kindergarten Benchmark 2. Position your tablet so that you are ready to score. 	¹ Kindergarten Benchmark 2.		ALO
2 Position your tablet so that you are ready to score.	3 Score along on your tablet as the trainer reads the student	1	
	1 · · ·	2	Position your tablet so that you are ready to score.
		3	• •
			© 2020 Acodence